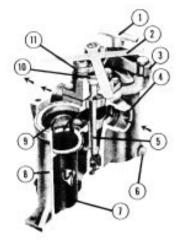


KRAISSL THREE PIECE DUPLEX STRAINERS & FILTERS MODEL 72AF and 72AFH SERIES CAST IRON Pressure Range - 200 to 400 PSIG



FEATURES

1- Hand clamp requires no special tools.

2 - Valve handle shields side in use.

3 - Accessible swing yoke closure

for easy basket cleaning. 4 - Continuous flow without interruption during changeover.

5 - Tapered valve plug for durability.

6 - Drain connections on each basket chamber.

7 - Interchangeable strainer, filter and double element baskets.

8 - Bodies individually pressure tested to U.L specifications.

9 - Spring handle holds basket on seat.

10 - Independent gland for external stem packing access.

 Adjustable locking flange establishes valve clearance.
Mounting feet provided.



A1431A (9705)



PURPOSE

Kraissl pipeline strainers and filters protect pumps, engines, nozzles, valves, heat exchangers and other expensive pipeline equipment from harmful flow contamination by catching dirt and debris.

APPLICATION

Kraissl duplex strainers and filters provide a simple, cost effective way to separate particle impurities from fluid systems. Duplex strainers are ideal for applications where continuous flow must be maintained with no flow interruption for basket cleaning.

Kraissl strainers are listed by Underwriters Laboratories, Inc. (U.L.) and are individually tested to U.L. quality control specifications. These cast pipeline strainers are manufactured according to international standard A.S.T.M. F1199 for use in industrial and marine applications.

DESIGN SPECIFICATIONS

Model 72AF and 72AFH series three piece duplex strainers are furnished in both standard or high pressure models with flanged port connections. The center valve section or side bodies can be separately removed and serviced independently. Threaded NPT models are also available, described in other bulletins. Internal channels are 100% full-flow, having the same cross-sectional area as the equivalent pipe size. Standard pressure models are furnished with our quick-opening, hand-clamp closure for easy access. High pressure models have stud-and-nut / bolted body cover closures.

Materials of construction include rugged cast iron bodies, covers, and iron valve plugs, and brass, carbon steel, stainless steel or monel baskets. Special valve plugs can also be furnished in bronze, stainless steel or other materials.

These duplex strainers have a built-in, tapered plug valve that directs flow through either side without shutting off the flow. A valve handle guard shields the side in use. The standard valve handle swings over the inlet port. Special reverse valve handles that swing over the outlet port can also be furnished. Drain plugs are provided in each of the valve and basket chambers. An adjustable locking flange holds the valve plug on its seat. A separate external gland is provided to allow easy access to valve stem packing without complete disassembly, even while in service.

Strainer baskets are fabricated from perforated metal. The smallest common perforation size is 1/64 inch in brass and 1/32 inch in stainless steel. Filter baskets are manufactured by using fine mesh wire cloth over supporting perforated metal. Interchangeable strainer, filter and double element baskets provide a flexible range of operating choices. The basket is held on its seat by a spring basket handle. Normal flow is through the interior of the basket which then contains the collected debris when the basket is lifted out for cleaning. Reverse flow is also possible if desired. Magnet inserts are available to help eliminate fine metallic ferrous particles.

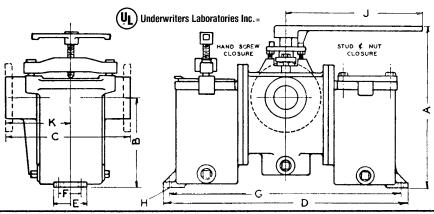
All high pressure ("H") models with stud and nut closure are supplied with balancing valve assemblies to equalize pressure and ease valve turning. These should be specified on standard pressure models when used above the following pressures: 3/4 inch through 1 1/2 inch inclusive - 100 psig; 2 inch through 3 inch - 80 psig; 4 inch through 8 inch -15 psig.

An optional lifting jack can be provided to lift the valve plug off its seat for ease in valve turning in rough service on sizes 1 through 4 inch. A lifting jack is standard on 5, 6 and 8 inch sizes.

KRAISSL CAST IRON* THREE PIECE DUPLEX STRAINERS

MODEL 72A(F) SERIES - CLASS 125 HAND CLAMP (YOKE) CLOSURE For Standard Pressure to 200 psig

MODEL 72A(F)H SERIES - CLASS 250** STUD AND NUT COVER CLOSURE For High Pressure to 400 psig



OUTLINE DIMENSIONS

| MODEL NUMBER | | | APPROX NET WGT, LBS | | в | с | | D | E | F | G | Н | J | к | |
|-----------------|--------|--------|------------------------|---------|---------|--------|--------|---------|-------|-------|---------|------|--------|---------|---------|
| | | CL 125 | CL 250 | | | CL 125 | CL 250 | | | | | | | CL 125 | CL 250 |
| 72-33AF(H) | 1" | 73 | 77 | 11 9/16 | 5 1/16 | 9 3/8 | 9 3/8 | 15 1/4 | 2 1/8 | 1 1/4 | 14 3/8 | 7/16 | 12 1/4 | 4 15/16 | 4 15/16 |
| 72-37AF(H) | 1 1/2" | 93 | 100 | 13 1/2 | 7 | 9 3/8 | 9 3/8 | 16 7/8 | 2 3/8 | 1 1/2 | 16 | 7/16 | 12 1/8 | 4 15/16 | 4 15/16 |
| 72-39AF(H) | 2" | 165 | 173 | 15 | 7 7/8 | 12 | 12 | 22 3/4 | 3 | 1 7/8 | 21 3/4 | 9/16 | 12 1/8 | 6 1/4 | 6 1/4 |
| 72-41AF(H) | 2 1/2" | 209 | 218 | 16 7/8 | 9 3/4 | 12 5/8 | 12 5/8 | 25 5/8 | 3 | 1 7/8 | 24 9/16 | 9/16 | 12 1/8 | 6 1/2 | 6 1/2 |
| 72-43AF(H) | 3" | 250 | 263 | 17 1/16 | 10 5/16 | 12 1/2 | 12 1/2 | 29 1/2 | 3 1/4 | 2 | 28 1/4 | 9/16 | 12 1/8 | 6 7/8 | 6 7/8 |
| 72-47AF(H) | 4" | 325 | 339 | 20 3/4 | 13 1/2 | 15 5/8 | 15 5/8 | 31 1/2 | 3 1/4 | 2 | 30 3/8 | 9/16 | 12 1/8 | 8 15/16 | 8 15/16 |
| 72-49AF(H)** | 5" | 670 | - | 23 | 13 1/2 | 18 | - | 42 9/16 | 4 1/2 | 2 3/4 | 41 9/16 | 9/16 | 14 | 10 1/2 | - |
| 72-51AF(H)** | 6" | 790 | - | 26 1/4 | 16 1/4 | 21 | - | 44 9/16 | 4 1/2 | 2 3/4 | 43 9/16 | 9/16 | 14 | 12 | - |

Dimensions are in inches and subject to casting and production variations.

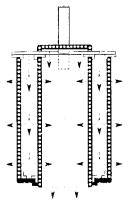
*ASTM A126 -Class B.

**Special Model 72AFH-125 series with Class 125 Flanges for 200 psig.

Please contact factory. A lifting jack is standard on 5" and 6" sizes. 5" and 6" sizes not listed by Underwriters' Laboratories, Inc.

DOUBLE ELEMENT BASKETS

These units can be supplied with our patented double-element baskets which are easily disassembled for cleaning and provide greater straining areas in the same housing.



DOUBLE ELEMENT BASKET DATA

The open area ratios of two perforated metal sizes are given below. Baskets are available in all standard perforations and meshes. Filter baskets are made of wire mesh cloth spotwelded over supporting cylinder of perforated metal.

| MODEL | INCH | INTERNAL | BASKET DIMENSIONS | | TOTAL SCREEN AREA | APPRO | X. OPEN | RATIO OF OPEN AREA TO PIPE AREA | | |
|--------------|-------|----------|----------------------|---------|-------------------------|------------|------------|---------------------------------------|------------|--|
| NUMBER | PIPE | PIPE | | | | SCREE | NAREA | | | |
| | SIZE | AREA | | | | SQ | . IN. | | | |
| | | SQ. IN. | | | SQ. IN. | 1/16" HOLE | 1/32" HOLE | 1/16" HOLE | 1/32" HOLE | |
| | | | O. D. | LENGTH | | DIA.* | DIA.** | DIA.* | DIA.** | |
| 72-33A(F)(H) | 1 | 0.864 | 1 15/16 | 3 15/16 | 26 9 | 10.8 | 7.5 | 12.5:1 | 8.7:1 | |
| 72-37A(F)(H) | 1 1/2 | 2.036 | 2 9/16 | 5 | 45.4 | 18.2 | 12.7 | 18.9:1 | 6.2:1 | |
| 72-39A(F)(H) | 2 | 3.355 | 3 1/2 | 5 1/8 | 66.0 | 26.4 | 18.5 | 7.9:1 | 5.5:1 | |
| 72-41A(F)(H) | 2 1/2 | 4.788 | 4 1/8 | 6 1/4 | 94.4 | 37.8 | 26.4 | 7.9:1 | 5.5:1 | |
| 72-43AF(H) | 3 | 7.393 | 4 1/8 | 6 3/4 | 101 | 40.4 | 28.3 | 5.5:1 | 3.8:1 | |
| 72-47AFH | 4 | 12.73 | 4 1/8 | 10 1/2 | 149 | 59.6 | 41.7 | 4.7:1 | 3.3:1 | |
| 72-49AFH | 5 | 20.01 | 67/8 | 9 1/4 | 237 | 94.8 | 66.4 | 4.7:1 | 3.3:1 | |
| 72-51AFH | 6 | 28.89 | 67/8 | 12 | 296 | 118 | 82.9 | 4.1:1 | 2.9:1 | |

* Based on 40% open area.

**Based on 28% open area.

OTHER PRODUCTS

Our product lines of cast iron, bronze, aluminum, steel and stainless steel simplex and duplex strainers including NPT cast iron models are covered in separate bulletins. Units can also be furnished in other special metals and higher pressure / temperature ratings. KRAISSL COMPANY, INC. 299 WILLIAMS AVENUE HACKENSACK, NJ 07601-5225 Phone:(201)342-0008, Fax:(201)342-0025 E-mail: Kraissl@aol.com

A1431A (9705)